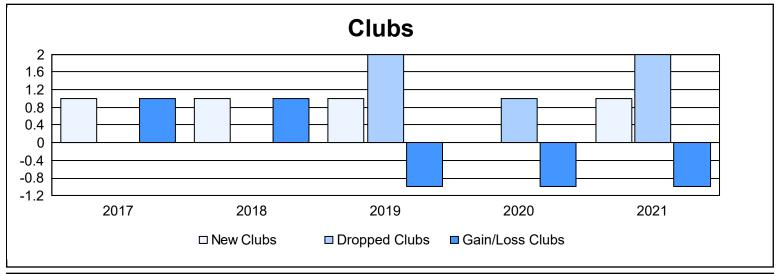
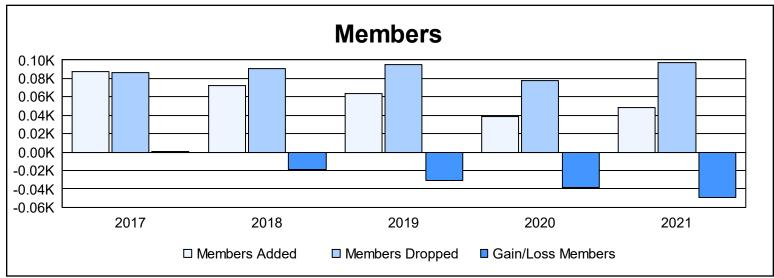
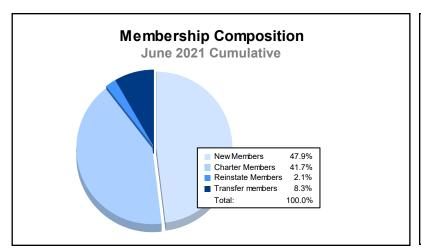
District 14 K

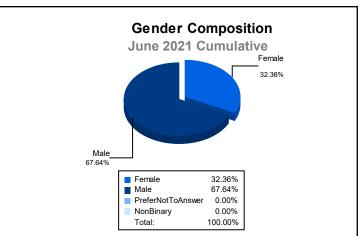
As of June 2021 Cumulative

Year	New Clubs	Dropped Clubs	Gain/ Loss Clubs	New Members	Charter Members	Reinstate Members	Transfer Members	Total Member Added	Total Members Dropped	Gain/ Loss Members
2016-2017	1	0	1	59	24	1	3	87	86	1
2017-2018	1	0	1	43	24	4	1	72	91	-19
2018-2019	1	2	-1	34	8	1	21	64	95	-31
2019-2020	0	1	-1	30	0	7	2	39	78	-39
2020-2021	1	2	-1	23	20	1	4	48	97	-49
Average	1	1	0	38	15	3	6	62	89	-27









MBR0065 Page 2 of 2 8/17/2021 9:40:35AM